






WORK. PLAY. EVERY DAY. F-150 RISES ABOVE.

The 2013 Ford F-150 tows the most in its class: 1 up to 11,300 lbs.² It hauls the most: up to 3,120 lbs.² It delivers up to 23 mpg hwy.³ It generates the most available power: up to 411 hp. Plus, the IIHS named F-150 SuperCrew a 2012 "Top Safety Pick."⁴ New for 2013, F-150 introduces our voice-activated SYNC® with MyFord Touch,®5 class-exclusive high-intensity discharge (HID) headlamps5 and more. Take your pick of 9 models including the all-new LIMITED. 4 advanced engines including the innovative 3.5L EcoBoost.®5 3 cabs and 3 box lengths. No wonder F-Series has been America's best-selling truck for 35 years. Go further in a 2013 F-150.



2013 F-150

ford.com



BUILT TO BE THE BEST.

Best Performance

- ▶ Best-in-class horsepower: 411 with available 6.2L 2-valve V8
- ▶ Best-in-class torque: 420 lb.-ft. with available 3.5L EcoBoost® and 434 lb.-ft. with available 6.2L 2-valve V8

Best Towing

- ▶ Best-in-class max. towing capability: 11,300 lbs!
- ► Standard trailer sway control
- ► Available trailer brake controller, rear view camera and telescoping trailer tow mirrors

Best Payload

- ▶ Best-in-class max. payload capability: 3,120 lbs.¹
- ▶ Best-in-class cargo box volume: 81.3 cu. ft.
- ▶ Class-exclusive available box side steps
- ightharpoonup Class-exclusive available tailgate step

Best Overall – EcoBoost

- ▶ 420 lb.-ft. of torque
- ▶ 11,300-lb. max. towing capability¹
- ▶3,100-lb. max. payload capability¹
- ▶ 16 city/22 hwy/18 combined mpg²


Outstanding Fuel Economy

- ▶ 17 city/23 hwy/19 combined mpg with 3.7L V6²
- ▶ Best of any comparable³ V8: 21 mpg hwy with 5.0L V8²

2012 IIHS "Top Safety Pick"

- ► F-150 SuperCrew has earned the highest possible rating from the Insurance Institute for Highway Safety (IIHS)
- ► Standard safety equipment includes: AdvanceTrac® with classexclusive RSC® (Roll Stability Control™), Personal Safety System,™ Safety Canopy® System, and SOS Post-Crash Alert System™





4 CHOICES: ALL WINNERS.

Horsepower. Torque. Fuel efficiency. The numbers speak for themselves. Get best-in-class 411 hp and 434 lb.-ft. of torque with the 6.2L V8! Enjoy unsurpassed V6 torque and up to 23 mpg hwy² with the standard 3.7L V6. Or take your pick of powerful combinations in between. With the only standard 6-speed automatic transmission in the class and available SelectShift Automatic,® you can't go wrong. Twin independent variable cam timing (Ti-VCT) enables precise control of the camshafts on 3 of these high-tech engines to help give you better fuel efficiency and more power than their predecessors. Engineered to meet the most stringent standards for long-lasting durability, every engine in this lineup is proven over millions of miles of harsh laboratory and real-world testing. They're all Built Ford Tough.®

3.7L Ti-VCT 4-Valve V6 FFV

It delivers torque that no other standard V6 can beat along with outstanding fuel efficiency. Piston-cooling jets inside this engine spray oil directly on the underside of the pistons to help keep them cool under extreme operating conditions. As a flex-fuel vehicle (FFV) engine, the 3.7L can run on E85, gasoline or any combination of the two.

17 city/23 hwy/19 combined mpg²

5.0L Ti-VCT 4-Valve V8 FFV

It's the most fuel-efficient of any comparable ³ V8 engine ¹ and it delivers the most horsepower, torque, towing and payload capabilities ⁴ The intake camshaft on this engine is specifically designed to help achieve its low-end torque. It also features cast exhaust manifolds and a unique engine oil cooler for heavy-duty use and durability.

15 city/21 hwy/17 combined mpg²

3.5L EcoBoost® Ti-VCT

This innovative engine delivers the highest max. towing and payload capabilities⁴ in the class along with outstanding fuel efficiency. Twin turbochargers combine with high-pressure direct injection for remarkably balanced performance. Turn the page for more on EcoBoost.¹ 16 city/22 hwy/18 combined mpg²

6.2L 2-Valve V8

This free-breathing beast delivers the most horsepower and torque available on any engine in the class. Baja-tested by the Ford Special Vehicle Team (SVT) and shared with F-Series Super Duty, the proven 6.2L boasts a cast-iron engine block with 4-bolt main bearing caps and 2 additional cross bolts for extreme durability. Utilizing 2 spark plugs per cylinder helps improve efficiency and increase engine torque.

13 city/18 hwy/15 combined mpg²





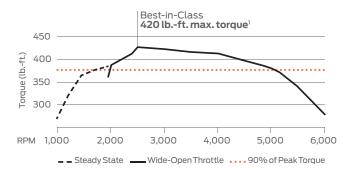




POWER RIGHT PAST PUMP AFTER PUMP.

F-150 equipped with our 3.5L EcoBoost® direct-injection twin-turbo engine delivers a best-in-class mix of torque, capability and fuel economy. It beats all competitors with 420 lb.-ft. of torque, an 11,300-lb. max. towing capacity,¹ and a 3,100-lb. max. payload capacity,¹ Plus, it delivers up to 22 mpg hwy.² The 36-gallon fuel tank on EcoBoost 4x4s means F-150 can travel over 750 hwy miles³ between fill-ups. This proven engine was pushed to extremes in durability testing equivalent to 1.6 million miles and 10 years of use in the harshest environments. Rest assured, EcoBoost has earned its place in the Built Ford Tough® lineup.





Torque that beats all competitors. The 3.5L EcoBoost generates over 90% of its best-in-class peak torque from way down at 1,700 rpm all the way up through 5,000 rpm.







STAY CONNECTED.

New for 2013, voice-activated SYNC® with MyFord®1 is available on XLT, standard on FX2, FX4 and SVT RAPTOR. This system includes a 4.2" LCD productivity screen in the center of the gauge cluster, 5-way controls on the steering wheel, and a 4.2" screen in the center stack.

Once paired, SYNC recognizes your phone and downloads your contacts to support voice calling. It also plays music from your phone, MP3, USB or iPod.® Just touch a button on the steering wheel and say things like "Call: Kevin," or "Play playlist: Country."


SYNC also offers 911 Assist,® and with a SYNC Services² account you get business searches, turn-by-turn driving directions, local movie times and more. On models equipped with MyFord, SYNC AppLink TM3 lets smartphone users control Pandora,® iHeartRadio,® Stitcher SmartRadio TM and other apps by voice too. Activate and personalize yours at ford.com/sync. SYNC. Say the word.



Keeps you fully informed. Engaging, easy-to-use menus on the LCD productivity screen help you track fuel usage, explore unique truck applications and even make towing decisions.

XLT SuperCrew 4x4. Steel Gray interior. Available equipment.



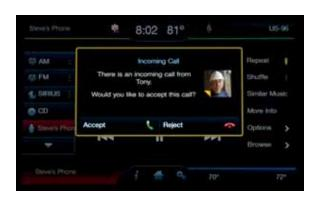


CONTROL IT YOUR WAY.

For ultimate authority over your phone, entertainment, navigation¹ and climate, the 2013 F-150 introduces voice-activated SYNC^{®1} with MyFord Touch.^{®1,2} This advanced system includes an 8" LCD touch screen, a media hub with dual USB ports, and SYNC Services^{1,2} for turn-by-turn directions, business searches, and more. Operate it with simple voice commands, by interacting with the touch screen, or by using the knobs and buttons just below the touch screen.



Enhances your travels. The Navigation System¹ includes a 6-month trial subscription to Sirius XM Satellite Radio (also available without navigation), Traffic and Travel Link to bring you over 130 channels, including commercial-free music, plus sports, news, talk and entertainment. Drive smarter with the ability to look up fuel prices, check local and national weather, get alerts on traffic-related incidents, receive alternate route suggestions and much more.



Lets you "see" who's calling. MyFord Touch can download personal photos from your phone book and display them on its full-color screen when you browse your directory and during calls. On supported phones, SYNC can also play unique ringtones you've selected to help identify specific callers.

LIMITED SuperCrew 4x4.





RIDE LIKE A KING.

Whether you choose the legendary KING RANCH® or another SuperCrew model, prepare for an interior experience like no other. We're talking room to spare, lots of creature comforts, superb cargo space and utmost flexibility – this truck has it all. The seating is thoughtfully contoured to provide comfortable support in all the right places, including its angled rear seat backs, which create a relaxed, natural seating position. The ultra-convenient one-touch 60/40 split rear seat folds up to reveal 55.4 cu. ft. of cargo space and the only completely flat load floor available in the class. Recharging multiple devices is easy with a standard 12-volt powerpoint up front, plus another next to the 110-volt power outlet on the back of the flow-through center console, and one inside of it. Beneath the surface, its stiff frame and body, shear-style body mounts, door seals, Quiet Steel® and a noise-absorbing headliner all work together to help deliver a remarkably quiet ride. One might say it's fit for royalty.







TOW MORE. SWEAT LESS.


F-150 is the first and only truck to combine best-in-class max. towing¹ capability of up to 11,300 lbs. in every cab type, the stabilization technology of standard trailer sway control, and an integrated trailer brake controller,² offering you a level of towing confidence no other full-size pickup can touch.

Standard hill start assist helps prevent you from rolling back on a grade by momentarily maintaining brake pressure until the engine delivers enough torque to move the truck up the hill. Trucks equipped with the trailer brake controller can automatically apply the trailer brake too. Included in every Trailer Tow Package, our 6-speed SelectShift Automatic® transmission² features a progressive range select mode you can use to lock-out upper gears for better performance when the truck is heavily loaded or when towing on grades. Rest assured, your trailer's reign of terror is over.

Helps you keep it in line. Our standard trailer sway control uses a yaw motion sensor to monitor the motions of your truck and detect trailer sway. It can automatically react when sway is detected by selectively braking and reducing engine torque to help you maintain control of both the truck and the trailer.³



Powers your view into place. New for 2013, our convenient PowerScope® trailer tow mirrors, included in the Max. Trailer Tow Package on select models, feature both power-telescoping and power-folding functionality.



Helps you line it up. The rear view camera² displays a full-color image in your auto-dimming rearview mirror, on the 4.2" MyFord^{®2} screen or on the 8" MyFord Touch^{®2} screen (shown). Just shift into Reverse for a wide-angle view behind the truck, complete with a distance guide.

Information Provided by:





HAUL MORE. WORK SMARTER.

With a best-in-class 3,120-lb. max. payload¹ capability and best-in-class cargo box volume of up to 81.3 cu. ft., F-150 helps you transport more materials in each load, which could reduce the number of trips you make to and from the work site. Each crossmember on its fully boxed frame is precisely positioned to create a flat load floor, then throughwelded to help create a highly rigid structure, which minimizes frame flex and contributes to stable hauling and towing. Opt for the Tough Bed® factory-installed spray-in bedliner² and an industrial-grade synthetic lining will be applied directly to the bed for durable, long-lasting protection. Even managing cargo is easier thanks to the best pickup box access² in the class – steps on all 3 sides including our class-exclusive tailgate step² and box side steps.² Any way you stack it, F-150 is the hardest working, most productive truck out there.



Expands your options. Made of rugged fiberglass-reinforced polypropylene, our stowable bed extender² lets you haul with the tailgate down or secure smaller loads with the tailgate up.



Gives you a lift. Class-exclusive box side steps² ease access to the front end of the box. Each step can handle up to 500 lbs. Deploy or stow them with your foot – no hands required.







ROCK ROUGH TERRAIN.

Built Ford Tough® with rugged underpinnings, every F-150 starts with a double-wishbone, coil-over-shock, independent front suspension including gas shock absorbers and two-stage, variable-rate rear leaf springs. Our Baja-proven, high-speed, off-road performance truck, F-150 SVT RAPTOR, also features a TORSEN® front differential with a 4.10:1 axle ratio that gives it serious, slow-speed rock-crawling prowess. New for 2013, the 17" forged-aluminum bead-lock capable wheels1 on SVT RAPTOR can be paired with bead-lock rings² from Ford Racing, enabling you to air down with confidence for extreme grip when off-roading. Hill Descent Control is now included in the Off-Road Package, along with an electronic-locking rear differential, underbody skid plates, off-road tuned front shock absorbers and more, to make sure you're off-road ready right from the start.

Enhances capability on 4x2s and 4x4s. The electronic-locking rear differential uses a true mechanical dog-clutch mechanism to lock both rear axle shafts together so they turn at the same speed for maximum traction. Available on all models, it improves 4x2 traction when towing and when traveling on sand or other loose surfaces. Standard on FX4 and SVT RAPTOR.



Tracks the action. Monitor your pitch angle, bank angle and wheel direction with our class-exclusive off-road display in the LCD productivity screen!



Shows you the way. The class-exclusive front view camera, available only on SVT RAPTOR, displays a wide-angle view from the front grille onto your full-color 8" MyFord Touch® screen. Activated through the LCD productivity screen when you're off-roading at low speeds, it even includes guidelines and a built-in lens washer to help clear away trail dirt.







RUGGED HERITAGE.

F-150 KING RANCH® traces its lineage directly to the historic King Ranch in Kingsville, Texas. There you'll find the authentic KING RANCH "Running W" stamped into handcrafted saddles that weather just as distinctively as the unique Chaparral leather-trimmed seating inside this proud F-150. In fact, the "Running W" graces everything from the exterior badging to the flow-through center console lid and even the wheels. A new chrome grille, SYNC® with MyFord Touch,® the Audio System from Sony® with HD Radio™ Technology and a single-CD player, and ambient lighting are all standard this year. The new Luxury Package gives you class-exclusive HID headlamps, plus a power moonroof, Navigation System and tailgate step. For standout style, pair the new Black interior¹ environment with the new Chrome Package and its 20" chrome-clad aluminum wheels, or add the new Monochromatic Paint Package to your 2013 F-150 KING RANCH.











PINNACLE OF LUXURY.

THE ALL-NEW F-150 LIMITED is the ultimate combination of stylish design and luxurious amenities backed by a best-in-class mix of torque, capability and fuel economy, courtesy of our exclusive 3.5L EcoBoost® engine. Inside this roomy SuperCrew, the seating is uniquely trimmed in rich, full-grain Brick Red leather accented by distinctive cloisonné badges. A laser-engraved serialization plate on the flow-through console lid reinforces its "LIMITED" status. Standard voice-activated SYNC® with MyFord Touch,® Navigation System, Audio System from Sony® and power moonroof help increase the ease and pleasure of every drive. Bright "LIMITED" inserts on the door-sill scuff plates are yet another unique detail. Outside, class-exclusive HID headlamps, box side "LIMITED" dimensional lettering and massive 22" polished aluminum wheels are standard. Whether it's Ruby Red, White Platinum or Tuxedo Black, you'll enjoy every moment in F-150 LIMITED.













UPSCALE CAPABILITY.

F-150 LARIAT really treats you right. From a new chrome 3-bar grille, to new Steel Gray leather-trimmed seating with 10-way power adjustment for the driver and right-front passenger, new woodgrain interior trim accents, and voice-activated SYNC® with MyFord Touch® - the list of standards goes on and on. Opt for the LARIAT Chrome Package to switch it up with a chrome 3-bar grille and mesh inserts, 6" chrome angular cab steps, chrome sideview mirror caps and more. Add the new class-exclusive HID headlamps¹ and 20" chrome-clad aluminum wheels¹ for even more impact. HD Radio™ Technology on the Audio System from Sony®l lets you "tag" songs you'd like to purchase later online. Convenient 2-speed automatic 4x41 helps you tackle all sorts of terrain, while heated and cooled front bucket seats¹ provide year-round comfort. When you're ready to discover tough luxury, climb into F-150 LARIAT.







2013 F-150

ford.com



HARDWORKING APPEAL.

F-150 XLT offers you a wide range of configurations. Regular Cab, SuperCab or SuperCrew. Any box size. Best-in-class maximum payload and towing capabilities. Inside, premium cloth seats welcome you, along with a substantial list of power and convenience features including voice-activated SYNC® with new MyFord.®¹ Outside, there's a new chrome C-clamp grille design. Or you can step it up with the XLT Chrome Package, including bright mesh grille inserts, new 18" chrome-clad aluminum wheels and many other chrome accents. Ease your maneuvering with the Reverse Sensing System! Run through a pre-towing checklist in the LCD productivity screen¹ before hitting the road with your trailer. And rely on the SecuriCode™ keyless entry keypad, standard for 2013, to help you lock and unlock your truck without the keys. Versatile. Practical. Built Ford Tough.® That's F-150 XLT.











EASY TO MAKE YOUR OWN.











F-150 offers a long list of stylish and functional options for your consideration. The FX Appearance Package creates a distinctive look inside and out with its new hood decal, Alcantara® seat inserts, unique grille, 20" painted aluminum wheels and more. For durable, long-lasting protection, order the factory-installed Tough Bed® spray-in bedliner, and we'll apply an industrial-grade synthetic lining directly to the bed. A new soft-folding tonneau cover helps protect the contents of your cargo box from the weather. Build the F-150 you want, just the way you want it.

Hood decal (FX Appearance Package)
Leather-trimmed seats with Alcantara inserts (FX Appearance Package)
Tough Bed spray-in bedliner¹
Soft-folding tonneau cover¹
FX Appearance Package

















LARIAT SuperCrew 4x4 in Ingot Silver customized with chrome hood deflector, 5" chrome aluminum tubular step bars, wheel-well liners, chrome exhaust tip, painted hard tonneau cover by UnderCover,^{™1} smoked side window deflectors, chrome trailer tow mirrors, and Ford Custom Graphics by Original Wraps™ Inc.

Dual head restraint DVD by INVISION™

Commercial grade tool box/cargo box by Delta^{®1}

All-weather floor mats Remote start systems

Electronics

Keyless entry keypad Head and taillamp assemblies Vehicle Security System Speed control Rear-seat DVD entertainment systems¹ Warning sensor systems1

Exterior

Door sill protector appliqué Splash guards Grille inserts Moonroof deflector Manual and power mirrors Manual and power sliding rear windows Step bars, running boards and bed-side steps

Sportz® tents1 Trailer towing accessories Locking fuel plug

Auto-dimming rearview mirror

Interior

Interior light kit

and protectors

interior seating1

Cargo organizers

Protective seat covers

and leather-trimmed

Carpeted floor mats

Ash cup/coin holders

Bed Products

Bed extenders, liners and mats Cable lock1 Tonneau covers1 Retractable stake

pocket tie-downs1



□ Wheel tock kits accessories.ford.com ¹Ford Licensed Accessory.

Mechanical

97,500-mile tune-up interval¹ (6.2L engine) or 100,000-mile tune-up interval¹ (3.7L, 5.0L and 3.5L engines)

Brakes – Power 4-wheel vented-disc with ABS

Easy Fuel® capless fuel filler

Electronic brakeforce distribution (EBD)

Fail-Safe Engine Cooling System

Four-wheel-down towing capability (4x4)

Gas-pressurized twin-tube shock absorbers

Hill start assist

Hood-open assist mechanisms

Horn – Dual-note

Jack (2-ton)

Lightweight aluminum hood

Maintenance-free 78-amp-hr, 750-CCA battery

with battery saver

Parking brake, foot-operated with hand-release

Power rack-and-pinion steering

Spare tire with underframe winch with safety catch

Stabilizer bar – Front

Stainless steel exhaust system (major components)

Suspension – Front: long-spindle, double-wishbone coil-over-shock; rear: leaf springs

Trailer tow with 4-pin connector

Interior

Air conditioning

Assist/grab handle for right-front passenger

Assist/grab handles at rear outboard positions (SuperCrew)

Coat hooks (2)

Display center

Front cupholders (2 deployable under center seat or in floor console, and 1 in each front-door map pocket)

Front dome or map lights

Front-door map pockets

Gauges for fuel, oil pressure and engine coolant temperature; tachometer; voltmeter; speedometer; and odometer

Glove compartment

Powerpoints – 12-volt in front (all models) and rear (in SuperCab and SuperCrew models)

Steering column – Manual tilt

Cargo box lamp integrated into center high-mounted stop lamp

Cargo box tie-downs (4)

Outer door-sill scuff pads

Removable tailgate with key lock and tailgate assist

Stake-bed pockets

Stone guards – Front and rear

Tow hooks (2 in front; 4x4 only)

Windshield wipers – Intermittent

Safety & Security

3-point safety belts in front (all models) and rear (in SuperCab and SuperCrew models)

AdvanceTrac[®] with RSC[®] (Roll Stability Control™)

Airbags - Front-seat side²

Airbags - Safety Canopy® System with side-curtain airbags² for all rows and rollover sensor

Alert chimes for headlamps-on, key-in-ignition and safety belt

Belt-Minder® front safety belt reminder

Brake/shift interlock

Fuel pump inertia shutoff switch

LATCH – Lower Anchors and Tether Anchors for Children

Personal Safety System[™] for driver and right-front passenger includes dual-stage front airbags,² safety belt pretensioners, safety belt energy-management retractors, safety belt usage sensors, driver's seat position sensor, crash severity sensor, restraint control module and Front-Passenger Sensing System³

SecuriLock® Passive Anti-Theft System

Side-intrusion door beams

SOS Post-Crash Alert System™

Spare wheel/tire lock

Tire Pressure Monitoring System (excludes spare)

Trailer sway control



















40/flow-through console/40 front 40/console/40

	Regular Cab	SuperCab	SuperCrew	5½' Box Size	61/21 Box Size	8' Box Size	40/20/40 split front seat	console/40 front bucket seats	40/console/40 front bucket seats
XL	0	0	0	0	0	0	•		
STX	0	0			0		•		
XLT	0	0	0	0	0	0	•		0
FX2/FX4		0	0	0	0			•	
LARIAT		0	0	0	0		•	0	
KING RANCH®			•	0	0			•	
PLATINUM			•	0	0			•	
SVT RAPTOR		0	0	•				•	
LIMITED			•	•				•	

■ Standard ○ Optional

¹Under normal driving conditions with routine fluid and filter changes. ²Always wear your safety belt and follow airbag warning label instructions. ³Right-front-passenger seat only.

Comparisons based on 2012/2013 competitive models (class is Full-Size Pickups under 8,500 lbs. GVWR, non-hybrid), publicly available information and Ford certification data at time of release. Some features discussed may be optional. Vehicles throughout this catalog are shown with optional and aftermarket equipment. Features shown may be offered only in combination with other options or subject to additional ordering requirements or limitations. Dimensions and capacity ratings shown may vary due to optional features and/or production variability. Following release of the PDF, certain changes in standard equipment, options and the like, or product delays may have occurred which would not be included in these pages. Your Ford Dealer is the best source for up-to-date information. Ford Division reserves the right to change product specifications at any time without incurring obligations.



F-150 Standard Features



XL

Equipment Group 100A Includes all standard features, plus:

Mechanical

3.7L Ti-VCT 4-valve V6 FFV engine (Regular Cab, SuperCab 145" WB and 4x2 SuperCrew 145" WB)

5.0L Ti-VCT 4-valve V8 FFV engine (SuperCab 163" WB, 4x4 SuperCrew and 4x2 SuperCrew 157" WB)

Electronic 6-speed automatic transmission with tow/haul mode

Electric power-assisted steering

Electronic shift-on-the-fly (ESOF) (4x4)

Fuel tank – 26-gallon (4x2 and Regular Cab 126" WB 4x4)

Fuel tank – 36-gallon (4x4; n/a on Regular Cab 126" WB)

Seating

4-way manual front seats

40/20/40 split front seat

60/40 split flip-up rear seat (SuperCab and SuperCrew; one-touch flip-up on SuperCrew)

Vinyl seats

Interior

AM/FM stereo with clock

Climate controls – Manual

Door locks – Manual (Regular Cab and SuperCab)

Door locks – Power (SuperCrew)

Flooring - Black vinyl

Mirror – Day/night rearview

Overhead console with storage bins and map lights (SuperCrew)

Passenger-side visor vanity mirror

Steering wheel – Black urethane

Windows – 2nd-row fixed (SuperCab)

Windows – Manual (Regular Cab and SuperCab)

Windows – Power with front one-touch-up/-down feature (SuperCrew)

Window – Rear, fixed glass with solar tint

Exterior

Bumpers – Argent-painted front and rear with black molded front upper fascia

Door handles – Black

Grille – Black surround and C-clamp insert

Headlamps – Aerodynamic clear-lens dual-beam halogen

Mirrors – Manual sideview (Regular Cab and SuperCab)

Mirrors – Power sideview (SuperCrew)

Perimeter alarm (SuperCrew)

Remote Keyless Entry System with 2 integrated keyhead transmitter remotes with panic button, and Illuminated Entry System (SuperCrew)

Stone guards – Black

17" Gray styled steel wheels

P235/75R17 BSW all-terrain tires (Regular Cab and SuperCab)

P255/65R17 OWL all-season tires (SuperCrew 4x2)

P265/70R17 OWL all-terrain tires (SuperCrew 4x4)



STX

Equipment Group 200A Includes select XL features, plus:

Mechanical

3.7L Ti-VCT 4-valve V6 FFV engine

Seating

4-way adjustable front head restraints

Cloth seats

Manual driver lumbar

Interior

AM/FM stereo/single-CD player with clock

Accessory delay for power features

Auxiliary audio input jack

Cruise control

Customer information display with external temperature

Door locks – Power

MyKey®

Windows – Power with front one-touch-up/-down feature

Exterior

Bumpers – Body-color front and rear with body-color front upper fascia

Grille – Body-color surround with black C-clamp insert

Mirrors – Power sideview

Perimeter alarm

Remote Keyless Entry System with 2 integrated keyhead transmitter remotes with panic button, and Illuminated Entry System

17" machined aluminum wheels

P235/75R17 BSW all-terrain tires



XLT

Equipment Group 300A Includes select STX features, plus:

Mechanical

3.7L Ti-VCT 4-valve V6 FFV engine (Regular Cab, SuperCab and 4x2 SuperCrew 145" WB)

5.0L Ti-VCT 4-valve V8 FFV engine (4x4 SuperCrew and 4x2 SuperCrew 157" WB)

Interior

Compass

Driver and passenger-side visors with covered vanity mirrors Fade-to-off interior lighting

Flooring - Color-coordinated carpet

Flooring – Color-coordinated carpeted floor mats

Ford SYNC® voice-activated, in-vehicle connectivity system

Overhead console with storage bins and map lights (SuperCab and SuperCrew)

Steering wheel – Color-coordinated urethane

Window - Rear, fixed glass with privacy tint

Exterior

Autolamp automatic on/off headlamps

Bumpers – Chrome front and rear with body-color front upper fascia

Fog lamps

Grille – Chrome surround and C-clamp insert

SecuriCode™ keyless entry keypad

17" machined aluminum wheels with painted accents

P235/75R17 BSW all-terrain tires (Regular Cab and SuperCab)

P255/65R17 OWL all-season tires (SuperCrew 4x2)

P265/70R17 OWL all-terrain tires (SuperCrew 4x4)





F-150 Standard Features



FX2/FX4

Equipment Group 400A Includes select XLT features, plus:

Mechanical

5.0LTi-VCT 4-valve V8 FFV engine

SelectShift Automatic® transmission

4x2 (FX2)

4x4 (FX4)

Hill Descent Control™ (FX4)

Rear axle - Electronic-locking differential (FX4)

Skid plates (FX4; front differential, transfer case and fuel tank)

Trailer Tow Package

Seating

6-way power driver's seat

Front bucket seats with flow-through center console and floor shifter

Manual driver and passenger lumbar

Sport cloth seats

Interior

SYNC® with MyFord® 4.2" LCD productivity screen in cluster and 4.2" LCD audio and climate control screen in center stack
SiriusXM Satellite Radio with 6-month trial subscription

Flooring – Front and rear black rubber off-road floor mats (FX4) Flooring – Front and rear color-coordinated carpeted floor mats (FX2)

Mirror – Auto-dimming rearview

Power outlet – 110-volt, on back of center console

Steering column – Manual-tilt/-telescoping

Steering wheel – Black leather-wrapped

Steering wheel-mounted SYNC and audio controls

Window – Rear, fixed glass with privacy tint and defroster

Exterior

Black headlamp and taillamp surrounds

Bumpers – Body-color front and rear with body-color front upper fascia

Cab steps – 6" gray angular

Door handles – Body-color

FX2 SPORT pickup box decals (FX2)

FX4 OFF-ROAD pickup box decals (FX4)

Grille – Body-color surround with black C-clamp insert

Mirrors – Body-color sideview mirror caps

Wheel-lip moldings – Body-color (FX2)

Wheel-lip moldings – Sterling Gray (FX4)

18" machined aluminum wheels

P265/60R18 OWL all-season tires (FX2)

P275/65R18 OWL all-terrain tires (FX4)



LARIAT

Equipment Group 500A Includes select XLT features, plus:

Mechanical

5.0L Ti-VCT V8 FFV engine

SelectShift Automatic transmission

2-speed automatic 4WD (4x4)

Trailer Tow Package

Seating

10-way power driver and right-front-passenger seats

40/20/40 split front seat

60/40 split flip-up rear seat with folding armrest (SuperCrew)

Heated driver and front-passenger seats

Leather-trimmed seats

Memory driver's seat

Interio

SYNC with MyFord Touch® voice-activated, in-vehicle connectivity system, which includes SYNC Services, one 4.2" LCD productivity screen; one 8" LCD touch screen in center stack; and media hub with 2 USB ports, SD card reader and audio visual input jacks

Sirius XM Satellite Radio with 6-month trial subscription Driver and passenger-side visors with covered, illuminated vanity mirrors

Dual-zone electronic automatic temperature control Memory power-adjustable pedals

Mirror – Auto-dimming rearview

Steering wheel – Color-coordinated leather-wrapped
Steering wheel-mounted SYNC and audio controls

Window – Rear, power-sliding with privacy tint and defroster Woodgrain interior trim accents

Exterior

Door handles – Body-color

Grille – Chrome surround and 3-bar insert

Mirrors - Body-color sideview mirror caps

Mirrors – Power, heated sideview with memory, integrated turn signal indicators, and driver's side auto-dimming feature

Wheel-lip moldings – Body-color

18" bright aluminum wheels

P265/60R18 OWL all-season tires (4x2)

P275/65R18 OWL all-terrain tires (4x4)



KING RANCH®

Equipment Group 600A Includes select LARIAT features, plus:

Mechanical

Trailer brake controller

Seating

Chaparral leather-trimmed seats with saddle leather accents
Flow-through center console with Chaparral leather-trimmed
lid, and floor shifter with Chaparral leather-wrapped knob

Front bucket seats

Heated and cooled driver and front-passenger seats

Heated rear outboard seats

Interior

Audio System from Sony® with HD Radio $^{\text{\tiny{M}}}$ and single-CD player

Ambient lighting

Flooring – Front and rear carpeted floor mats with KING RANCH logo

Power outlet – 110-volt, on back of center console

Steering column – Power-tilt/-telescoping with memory

Steering wheel – Chaparral leather-wrapped

Unique woodgrain interior trim accents

Universal garage door opener

Exterior

Bumpers – Pale Adobe front and rear with body-color front upper fascia

Cab steps – Pale Adobe platform

Chrome exhaust tip

Grille – Body-color surround with chrome 3-bar insert and Pale Adobe mesh

KING RANCH tailgate and fender badges

Mirrors – Body-color sideview mirror caps

Mirrors – Power-folding heated sideview with memory, integrated turn signal indicators, security approach lamps, and driver's side auto-dimming feature

Pale Adobe box top and tailgate moldings

Rear view camera

Remote Start System

Reverse Sensing System

Stone guards – Pale Adobe

Two-tone paint with Pale Adobe lower accent color

Wheel-lip moldings – Pale Adobe

18" 7-spoke aluminum wheels with painted accents and KING RANCH logo center caps





F-150 Standard Features



PLATINUM

Equipment Group 700A Includes select LARIAT features, plus:

Mechanical

Trailer brake controller

Seating

Flow-through center console with leather-trimmed lid, and floor shifter with leather-wrapped knob

Front bucket seats with embroidered PLATINUM logo

Heated and cooled driver and front-passenger seats

Heated rear outboard seats

Interior

Audio System from Sony® with HD Radio™ and single-CD player Aluminum appliqués on center panel and console

Ambient lighting

Bright inserts in door-sill scuff plates

Navigation System includes SiriusXM Traffic and Travel Link with 6-month trial subscription

Power outlet - 110-volt, on back of center console

Steering column – Power-tilt/-telescoping with memory

Steering wheel – Leather-wrapped with real wood insert

Unique woodgrain interior trim accents

Universal garage door opener

Exterior

Bright bodyside accent moldings

Bumpers - Body-color front and rear with body-color front upper fascia

Cab steps – Power-deployable

Chrome exhaust tip

Chrome front tow hooks (4x4 only)

Door handles – Body-color with chrome straps

Grille – Satin-finish surround and 3-bar insert with silver mesh Headlamps – High-intensity discharge (HID)

High-gloss black B-pillar appliqués

Mirrors – Chrome sideview mirror caps

Mirrors – Power-folding heated sideview with memory, integrated turn signal indicators, security approach lamps, and driver's side auto-dimming feature

PLATINUM tailgate and fender badges

Rear view camera

Remote Start System

Reverse Sensing System

Satin-finish tailgate appliqué

Windshield wipers – Rain-sensing

20" polished aluminum wheels

P275/55R20 tires



SVTRAPTOR

Equipment Group 800A Includes select XLT features, plus:

Mechanical

6.2L 2-valve V8 engine

4.10 front axle with TORSEN® differential

4.10 electronic-locking differential rear axle

Dual-outlet muffler

Front and rear internal bypass off-road FOX Racing Shox™

Front and rear microcellular jounce bumpers

Fuel tank – 26-gallon (SuperCab)

Fuel tank – 36-gallon (SuperCrew)

Heavy-duty front and engine skid plates

Hill Descent Control™

Hydraulic power-assisted steering with unique steering rack travel/boost curve

Long-travel suspension with unique upper and lower control arms and tie rods

SuperCab or SuperCrew 4x4 with 51/21 box

Trailer Tow Package

Unique rear leaf springs and front coil springs

6-way power driver's seat

Flow-through center console with floor shifter, off-road mode and Hill Descent Control switches, and auxiliary switch pack

Front bucket seats with unique seat back bolsters and embroidered RAPTOR logo on seat backs

Leather- and cloth-trimmed seats

Interior

SYNC® with MyFord® 4.2" LCD productivity screen in cluster and 4.2" LCD audio and climate control screen in center stack

Sirius XM Satellite Radio with 6-month trial subscription

Flooring – Front and rear rubber floor mats with SVT logo Mirror - Auto-dimming rearview with compass

Steering wheel – Leather-wrapped with thumb pads, center marker, and SYNC and audio controls

Unique instrument panel and door-trim panel appliqués

Window – Rear, power-sliding with privacy tint and defroster

Exterior

Air extractors in hood

Black headlamp and taillamp surrounds

Bumpers - Foundry finish front and rear with body-color front upper fascia

Cab steps – Foundry finish cast-aluminum

Flared front fenders with air extractors

Flared pickup box fenders

Front and rear tow hooks

Grille – Foundry finish brick wall Integrated clearance marker lamps in grille and front fenders

Reverse Sensing System

Wheel-lip moldings - Foundry finish

17" painted aluminum wheels with machined finish

LT315/70R17 BSW all-terrain tires



Equipment Group 900A Includes select LARIAT features, plus:

Mechanical

3.5L EcoBoost® Ti-VCT engine (includes 26-gallon fuel tank on 4x2 and 36-gallon fuel tank on 4x4)

Trailer brake controller

Seating

Brick Red leather-trimmed seats

Flow-through center console with leather-trimmed lid and laser-engraved serialization plate, and floor shifter with leather-wrapped knob

Front bucket seats with cloisonné seat back badges

Heated and cooled driver and front-passenger seats

Heated rear outboard seats

Audio System from Sony® with HD Radio and single-CD player Aluminum appliqués on center panel and console

Ambient lighting

Navigation System includes Sirius XM Traffic and Travel Link with 6-month trial subscription

Power outlet – 110-volt, on back of center console

Steering column – Power-tilt/-telescoping with memory

Steering wheel - Two-tone leather-wrapped

Unique bright inserts in door-sill scuff plates

Unique instrument cluster

Unique interior trim accents

Universal garage door opener

Bumpers - Body-color front and rear with body-color front upper fascia

Cab steps - Power-deployable

Chrome exhaust tip

Chrome front tow hooks (4x4)

Door handles – Body-color with chrome straps

Grille – Body-color surround with chrome 3-bar insert and mesh Headlamps – High-intensity discharge (HID)

"LIMITED" dimensional box side lettering

Mirrors – Power-folding, heated sideview with memory, integrated turn signal indicators, security approach lamps and driver's side auto-dimming feature

Power moonroof

Rear view camera

Remote Start System

Reverse Sensing System

Windshield wipers - Rain-sensing 22" polished aluminum wheels

P275/45R22 BSW all-season tires







XL

Available Equipment Group

Equipment Group 101A - Power Equipment Group (standard on SuperCrew) includes power door locks with autolock and integrated keyhead transmitter remotes; power windows and sideview mirrors; Illuminated Entry System; and perimeter alarm + XL Plus Package includes AM/FM stereo/single-CD player with clock, speed-compensated volume control and customer information display; auxiliary audio input jack; cruise control; and MyKey® + XL Décor **Group** includes chrome front and rear bumpers, and front cloth 40/20/40 split seat with manual driver lumbar + Communications Package includes Ford SYNC® voice-activated, in-vehicle connectivity system **+ Trailer** Tow Package (required for towing over 5,000 lbs.) includes Class IV trailer hitch receiver: 7-pin wiring harness: upgraded radiator; auxiliary transmission oil cooler; and SelectShift Automatic® transmission

Available Packages

Heavy-Duty Payload Package (Regular Cab and SuperCab with 8' box and SuperCrew with 6½' box; restrictions apply) increases GVWR to 8,200 lbs. for improved payload and towing; 17" 7-lug gray styled steel wheels; LT245/75R17E BSW all-terrain tires; heavy-duty shock absorbers; upgraded springs and radiator; auxiliary transmission oil cooler; rear axle with 9.75" gear set and 3.73 limited-slip gear ratio

Power Equipment Group (standard on SuperCrew) includes power door locks with autolock and integrated keyhead transmitter remotes; power windows and sideview mirrors; Illuminated Entry System; and perimeter alarm

Trailer Tow Package (required for towing over 5,000 lbs.) includes Class IV trailer hitch receiver, 7-pin wiring harness, upgraded radiator, auxiliary transmission oil cooler, and SelectShift Automatic transmission

Max. Trailer Tow Package (restrictions apply; required for towing over 5,000 lbs.) includes Class IV trailer hitch receiver; 7-pin wiring harness; upgraded radiator; auxiliary transmission oil cooler; trailer brake controller; upgraded rear bumper; SelectShift Automatic transmission; and manual-telescoping/-folding trailer tow mirrors with manual glass or manual-telescoping/-folding trailer tow mirrors with power, heated glass, integrated turn signal indicators and security approach lamps

XL Plus Package includes AM/FM stereo/single-CD player with clock, speed-compensated volume control and customer information display; auxiliary audio input jack; cruise control; and MyKey

Available Options

Mechanical

5.0L Ti-VCT 4-valve V8 FFV engine (Regular Cab, SuperCab 145" WB, and 4x2 SuperCrew 145" WB)

3.5L EcoBoost® Ti-VCT engine (includes 26-gallon fuel tank on 4x2 and 36-gallon fuel tank on 4x4; n/a on Regular Cab 126" WB)

Rear axle — Electronic-locking differential (requires 5.0L or 3.5L engine)

Rear axle – Limited-slip differential (requires 3.7L engine)

Trailer brake controller (requires Trailer Tow Package or Max.

Trailer Tow Package; requires fog lamps when ordered with 101A)

Seating

40/20/40 split vinyl front seat with manual driver lumbar (requires 101A)

40/20/40 split cloth front seat with manual driver lumbar (requires 100A)

Exterior

Bedliner – Plastic drop-in

Bedliner – Tough Bed® factory-installed spray-in

Box side steps (requires 6½' or 8' box, and 101A)

Cab steps – 4" black tubular (Regular Cab and SuperCab only)

Cab steps – Black platform (SuperCrew only)

Cable Lock by Master Lock®1 (replaces cargo box tie-downs)

Crew Chief $^{\text{TM}}$ powered by Telogis $^{\otimes 1}$ – Fleet tracking system 2 with 1 year of Crew Chief service

Fog lamps (requires 101A and trailer brake controller)

Hood deflector – Chrome

Skid plates (4x4; requires 101A)

Tailgate step (requires 101A)

17" machined aluminum wheels with painted accents (requires 101A)

17" 7-lug gray styled steel wheels (requires 101A and Heavy-Duty Payload Package)

17" 7-lug aluminum wheels (requires 101A and Heavy-Duty Payload Package)

P255/65R17 OWL all-season tires

(Regular Cab and SuperCab 4x2; requires 101A)

P265/70R17 OWL all-terrain tires

(Regular Cab and SuperCab 4x4; requires 101A)

STX

Available Equipment Group

Equipment Group 201A – Communications Package includes Ford SYNC voice-activated, in-vehicle connectivity system + STX Décor Package includes 18" machined aluminum wheels, P265/60R18 OWL all-season tires (4x2), P275/65R18 OWL all-terrain tires (4x4), 5" chrome cab steps (SuperCab), 4" polished stainless steel tubular cab steps (Regular Cab), and fog lamps + Trailer Tow Package (required for towing over 5,000 lbs.) includes Class IV trailer hitch receiver, 7-pin wiring harness, upgraded radiator, auxiliary transmission oil cooler, and SelectShift Automatic transmission + SiriusXM Satellite Radio with 6-month trial subscription

Available Package

Trailer Tow Package (required for towing over 5,000 lbs.) includes Class IV trailer hitch receiver, 7-pin wiring harness, upgraded radiator, auxiliary transmission oil cooler, and SelectShift Automatic transmission

Available Options

Mechanical

5.0LTi-VCT 4-valve V8 FFV engine

Rear axle – Electronic-locking differential (requires 5.0L engine)

Rear axle – Limited-slip differential (requires 3.7L engine)

Interior

Flooring – Color-coordinated carpet with carpeted floor mats (requires 201A)

Exterior

Bedliner – Plastic drop-in

Bedliner - Tough Bed factory-installed spray-in

Cable Lock by Master Lock¹ (replaces cargo tie-down hooks)

Crew Chief powered by Telogis¹ – Fleet tracking system² with 1 year of Crew Chief service

Hood deflector – Chrome

Tonneau cover – Soft-folding by Advantage¹

Wheel-well liners, rear





2013 F-150

ford.com



XLT

Available Equipment Groups

Equipment Group 301A – XLT Convenience Package includes power, heated sideview mirrors with integrated turn signal indicators and driver's side auto-dimming feature; auto-dimming rearview mirror; 6-way power driver's seat (SuperCab and SuperCrew only); power-adjustable pedals; SYNC® with MyFord® 4.2" LCD productivity screen in cluster and 4.2" LCD audio and climate control screen in center stack; and leather-wrapped steering wheel with 5-way steering wheel-mounted controls + Trailer Tow Package (required for towing over 5,000 lbs.) includes Class IV trailer hitch receiver; 7-pin wiring harness; upgraded radiator; auxiliary transmission oil cooler; and SelectShift Automatic® transmission + SiriusXM Satellite Radio with 6-month trial subscription

Equipment Group 302A – (SuperCab and SuperCrew only; n/a with Heavy-Duty Payload Package) includes all content of 301A + XLT Plus Package includes Reverse Sensing System and power-sliding rear window + XLT Chrome Package includes chrome grille surround and C-clamp insert with silver mesh, chrome front tow hooks (4x4), 18" chrome-clad aluminum wheels, P265/60R18 OWL all-season tires (4x2), P275/65R18 OWL all-terrain tires (4x4), chrome door handles with black bezels, 5" chrome cab steps, and chrome exhaust tip + trailer brake controller + rear view camera

Available Packages

Heavy-Duty Payload Package (requires 301A; Regular Cab and SuperCab with 8' box and SuperCrew with 61/2' box; restrictions apply) increases GVWR to 8,200 lbs. for improved payload and towing; 17" 7-lug aluminum wheels; LT245/75R17E BSW all-terrain tires; heavy-duty shock absorbers; upgraded springs and radiator; auxiliary transmission oil cooler; rear axle with 9.75" gear set and 3.73 limited-slip gear ratio

Off-Road Package (requires 301A or 302A; 4x4 only; n/a with 3.7L V6 engine, Heavy-Duty Payload Package or 163" WB) includes 3.55 electronic-locking rear axle; fuel tank, transfer case and front differential skid plates; off-road tuned front shock absorbers; P265/70R17 OWL all-terrain tires; 4x4 Off-Road box decals; and Hill Descent Control™

Trailer Tow Package (required for towing over 5,000 lbs.) includes Class IV trailer hitch receiver, 7-pin wiring harness, upgraded radiator, auxiliary transmission oil cooler, and SelectShift Automatic transmission

Max.Trailer Tow Package (requires 301A or 302A; restrictions apply; required for towing over 5,000 lbs.) includes Class IV trailer hitch receiver; 7-pin wiring harness; upgraded radiator; auxiliary transmission oil cooler; trailer brake controller; upgraded rear bumper; SelectShift Automatic transmission; and manual-telescoping/-folding trailer tow mirrors with power, heated glass, integrated turn signal indicators and security approach lamps

XLT Chrome Package (requires 301A; SuperCab and SuperCrew only; n/a with Heavy-Duty Payload Package) includes chrome grille surround and C-clamp insert with silver mesh, chrome front tow hooks (4x4), 18" chrome-clad aluminum wheels, P265/60R18 OWL all-season tires (4x2), P275/65R18 OWL all-terrain tires (4x4), chrome door handles with black bezels, 5" chrome cab steps, and chrome exhaust tip

Available Options

Mechanical

5.0L Ti-VCT 4-valve V8 FFV engine (Regular Cab, SuperCab, and 4x2 SuperCrew 145" WB)

3.5L EcoBoost® Ti-VCT engine (n/a on Regular Cab 126" WB; includes 26-gallon fuel tank on 4x2 and 36-gallon fuel tank on 4x4)

6.2L 2-valve V8 engine (n/a on SuperCab 163" WB; requires 302A)

Rear axle – Electronic-locking differential (requires 5.0L or 3.5L engine)

Rear axle – Limited-slip differential (requires 3.7L engine) Trailer brake controller (requires Trailer Tow Package or Max. Trailer Tow Package)

Seating

Cloth 40/console/40 front bucket seats with manual driver lumbar (SuperCab and SuperCrew only; requires 301A or 302A)

Interior

Sirius XM Satellite Radio with 6-month trial subscription

Flooring – Black vinyl floor covering (requires 300A)

Flooring – Full-coverage rubber floor mats

Exterior

Bedliner - Plastic drop-in

Bedliner – Tough Bed factory-installed spray-in

Box side steps (requires 61/21 or 81 box; requires 301A or 302A)

Cab steps – 4" polished stainless steel (Regular Cab only)

Cab steps – 5" chrome (SuperCab and SuperCrew only)

Cable Lock by Master Lock® (replaces cargo box tie-downs)

Crew Chief[™] powered by Telogis[®]1 – Fleet tracking system² with 1 year of Crew Chief service

Hood deflector – Chrome

Tailgate step (requires 301A or 302A)

Tonneau cover – Soft-folding by Advantage¹

Two-tone paint (requires 301A or 302A)

Wheel-well liners, rear

Window – Rear, power-sliding with privacy tint and defroster (requires 301A; SuperCab and SuperCrew only)

20" chrome-clad aluminum wheels (n/a with SuperCab 163" WB: requires 302A)

P275/55R20 BSW tires (spare is LT275/65R18 OWL all-terrain; requires 302A)

P275/55R20 OWL all-terrain tires (4x4; spare is LT275/65R18 OWL all-terrain; requires 302A)

LT245/75R17E BSW all-terrain tires (n/a with Regular Cab 126" WB; 4x4 requires Off-Road Package)

LT275/65R18C OWL all-terrain tires (4x4; requires Off-Road and XLT Chrome Packages; and 301A and 302A)







FX2/FX4

Available Equipment Groups

Equipment Group 401A – FX Plus Package includes power, heated sideview mirrors with integrated turn signal indicators and driver's side auto-dimming feature; power-adjustable pedals; Reverse Sensing System; and power-sliding rear window with privacy tint and defroster + rear view camera + trailer brake controller

Equipment Group 402A - FX Luxury Package includes FX Sport leather-trimmed 40/flow-through console/40 front bucket seats; heated and cooled driver and frontpassenger seats; 10-way power-adjustable driver and front-passenger seats; memory driver's seat; dual-zone electronic automatic temperature control; black leatherwrapped steering wheel; memory, power-adjustable pedals; power-folding, heated sideview mirrors with memory, integrated turn signal indicators, and driver's side auto-dimming feature; HID headlamps; Reverse Sensing System; rear view camera; power-sliding rear window with privacy tint and defroster; universal garage door opener; Remote Start System; and SYNC® with MyFord Touch® voice-activated, in-vehicle connectivity system, which includes SYNC Services, one 4.2" LCD productivity screen and one 8" LCD touch screen in center stack; and media hub with 2 USB ports, SD card reader and audio visual input jacks + trailer brake controller + Audio System from Sony® with HD Radio™ and single-CD player

Available Packages

FX Appearance Package (requires 401A or 402A) includes unique Black Sport leather-trimmed front bucket seats with Alcantara® inserts and flow-through console; unique leather-wrapped steering wheel; unique finish interior accents on the instrument panel, center stack, door-trim panels and flow-through center console lid; body-color grille surround with high-gloss black C-clamp insert; body-color wheel-lip and bodyside moldings; unique bodyside and hood graphics; 4" black tubular cab steps; chrome exhaust tip; unique flat-black and red fender and tailgate badges; 20" 6-spoke flat-black-painted aluminum wheels and P275/55R20 BSW tires

Max. Trailer Tow Package (requires 401A or 402A; restrictions apply) includes Class IV trailer hitch receiver; 7-pin wiring harness; upgraded radiator; auxiliary transmission oil cooler; trailer brake controller; upgraded rear bumper; SelectShift Automatic® transmission; and manual-telescoping/-folding trailer tow mirrors with power, heated glass, integrated turn signal indicators and security approach lamps

Available Options

Mechanical

3.5L EcoBoost® Ti-VCT engine (includes 26-gallon fuel tank on 4x2 and 36-gallon fuel tank on 4x4)

6.2L 2-valve V8 engine (requires 401A or 402A)

Rear axle – Electronic-locking differential (FX2 only)

Trailer brake controller

Interior

Navigation System includes Sirius XM Traffic and Travel Link with 6-month trial subscription (402A only)

Exterior

Bedliner – Plastic drop-in

 $Bed liner-Tough\,Bed ^{\tiny @}\,factory-installed\,spray-in$

Box side steps (requires 61/21 box; requires 401A or 402A)

Cable Lock by Master Lock®1 (replaces cargo box tie-downs)

Crew Chief™ powered by Telogis®1 – Fleet tracking system² with 1 year of Crew Chief service

Hood deflector – Chrome

Power moonroof (requires 401A or 402A)

Stowable bed extender (requires 401A or 402A)

Tailgate step (requires 401A or 402A)

Tonneau cover – Soft-folding by Advantage¹

Wheel-well liners, rear

20" 6-spoke premium painted aluminum wheels (requires 401A or 402A)

LT275/65R18C OWL all-terrain tires (FX4 only; requires 401A or 402A)

P275/55R20 BSW tires (requires 401A or 402A)

P275/55R20 OWL all-terrain tires (FX4 only; requires 401A or 402A)







LARIAT

Available Equipment Groups

Equipment Group 501A – **LARIAT Plus Package** includes universal garage door opener, Reverse Sensing

includes universal garage door opener, Reverse Sensing System, rear view camera, power-folding sideview mirrors, and Remote Start System + trailer brake controller

Equipment Group 502A – Includes all content of 501A + HID headlamps + power moonroof + Audio System from Sony® with HD Radio™ and single-CD player + Navigation System includes SiriusXM Traffic and Travel Link with 6-month trial subscription + perforated leather-trimmed front bucket seats with heated and cooled 10-way power driver and front-passenger seats, memory driver's seat, and flow-through center console with floor shifter with leather-wrapped knob, rear air vent and 110-volt power outlet

Available Packages

Heavy-Duty Payload Package (SuperCrew only; restrictions apply) increases GVWR to 8,200 lbs. for improved payload and towing; 17" 7-lug aluminum wheels; LT245/75R17E BSW all-terrain tires; heavy-duty shock absorbers; upgraded springs and radiator; auxiliary transmission oil cooler; rear axle with 9.75" gear set and 3.73 limited-slip gear ratio

LARIAT Chrome Package (requires 501A or 502A; n/a with Heavy-Duty Payload Package) includes 18" chrome-clad aluminum wheels; chrome mesh grille insert; 6" chrome angular cab steps; chrome exhaust tip; chrome front tow hooks (4x4); power, heated sideview mirrors with chrome mirror caps; and body-color door handles with chrome straps

Max. Trailer Tow Package (restrictions apply) includes Class IV trailer hitch receiver; 7-pin wiring harness; upgraded radiator; auxiliary transmission oil cooler; trailer brake controller; upgraded rear bumper; SelectShift Automatic® transmission; and chrome-capped PowerScope® power-telescoping/-folding trailer tow mirrors with power, heated glass, integrated turn signal indicators and security approach lamps

Off-Road Package (4x4 only; requires 501A or 502A; n/a with Heavy-Duty Payload Package) includes 3.55 electronic-locking rear axle; fuel tank, transfer case and front differential skid plates; off-road tuned front shock absorbers; 4x4 Off-Road box decals; and Hill Descent Control™

Available Options

Mechanical

3.5L EcoBoost® Ti-VCT engine (includes 26-gallon fuel tank on 4x2 and 36-gallon fuel tank on 4x4)

6.2L 2-valve V8 engine (requires 501A or 502A)

Rear axle – Electronic-locking differential

Trailer brake controller

Seating

Perforated leather-trimmed front bucket seats with heated and cooled 10-way power driver and front-passenger seats, memory driver's seat, and flow-through center console with floor shifter with leather-wrapped knob, rear air vent and 110-volt power outlet (n/a with 500A)

Interior

Audio System from Sony $^{\rm 8}$ with HD Radio and single-CD player (n/a with 500A)

Navigation System includes Sirius XM Traffic and Travel Link with 6-month trial subscription

Flooring – Full-coverage rubber floor mats

Exterior

Bedliner – Plastic drop-in

Bedliner – Tough Bed factory-installed spray-in

Box side steps (requires 61/21 box; requires 501A or 502A)

Cab steps - 6" chrome angular

Cable Lock by Master Lock®1 (replaces cargo box tie-downs)

Crew Chief[™] powered by Telogis^{®1} – Fleet tracking system² with 1 year of Crew Chief service

Hood deflector – Chrome

Power moonroof (n/a with 500A)

Stowable bed extender (requires 501A or 502A)

Tailgate step

Tonneau cover – Soft-folding by Advantage

Two-tone paint (includes accent-color bumpers and wheel-lip moldings; requires 501A or 502A)

Wheel-well liners, rear

20" chrome-clad aluminum wheels (requires 502A and LARIAT Chrome Package)

20" 6-spoke machined aluminum wheels (requires 501A or 502A)

P275/65R18 OWL all-terrain tires (4x2; requires 501A or 502A)

P275/55R20 BSW tires (requires 501A or 502A)

P275/55R20 OWL all-terrain tires (4x4; requires 501A or 502A) LT275/65R18C OWL all-terrain tires (4x4; requires Off-Road Package; requires 501A or 502A)







KING RANCH®

Available Packages

KING RANCH Luxury Package includes HID headlamps, Navigation System (includes SiriusXM Traffic and Travel Link with 6-month trial subscription), power moonroof and tailgate step

KING RANCH Chrome Package (requires KING RANCH Luxury Package) includes 20" chrome-clad aluminum wheels; 6" chrome angular cab steps; body-color door handles with chrome straps; chrome front tow hooks (4x4); chrome grille surround with accent-color mesh; and chrome mirror caps

KING RANCH Monochromatic Paint Package (requires KING RANCH Chrome Package) includes chrome front and rear step bumpers, monochromatic paint, Black front and rear stone guards, and body-color wheel-lip moldings

Max. Trailer Tow Package (restrictions apply; required for towing over 5,000 lbs.) includes Class IV trailer hitch receiver; 7-pin wiring harness; upgraded radiator; auxiliary transmission oil cooler; trailer brake controller; upgraded rear bumper; SelectShift Automatic transmission; and chrome-capped PowerScope power-telescoping/-folding trailer tow mirrors with power, heated glass, integrated turn signal indicators and security approach lamps

Off-Road Package (4x4 only) includes 3.55 electroniclocking rear axle; fuel tank, transfer case and front differential skid plates; off-road tuned front shock absorbers; 4x4 Off-Road box decals; and Hill Descent Control

Available Options

Mechanical

3.5L EcoBoost Ti-VCT engine (includes 26-gallon fuel tank on 4x2 and 36-gallon fuel tank on 4x4)

Rear axle – Electronic-locking differential

Interior

Navigation System includes Sirius XM Traffic and Travel Link with 6-month trial subscription

Flooring – Full-coverage rubber floor mats

Exterior

Bedliner - Plastic drop-in

Bedliner – Tough Bed factory-installed spray-in

Box side steps (requires 6½' box)

Cable Lock by Master Lock¹ (replaces cargo box tie-downs)

Crew Chief powered by Telogis¹ – Fleet tracking system² with 1 year of Crew Chief service

Hood deflector - Chrome

Stowable bed extender

Tailgate step

Tonneau cover – Soft-folding by Advantage¹

Wheel-well liners, rear

20" machined aluminum wheels with painted pockets

P275/55R20 BSW tires

P275/55R20 OWL all-terrain tires (4x4)

LT275/65R18 OWL all-terrain tires (4x4; requires Off-Road Package)





ford.com



PLATINUM

Available Package

Max. Trailer Tow Package (restrictions apply) includes Class IV trailer hitch receiver; 7-pin wiring harness; upgraded radiator; auxiliary transmission oil cooler; trailer brake controller; upgraded rear bumper; SelectShift Automatic® transmission; and chrome-capped PowerScope® power-telescoping/-folding trailer tow mirrors with power, heated glass, integrated turn signal indicators and security approach lamps

Available Options

Mechanical

3.5L EcoBoost® Ti-VCT engine (includes 26-gallon fuel tank on 4x2 and 36-gallon fuel tank on 4x4)

6.2L 2-valve V8 engine

Rear axle – Electronic-locking differential

Interior

Flooring – Full-coverage rubber floor mats

Exterior

Bedliner – Plastic drop-in

Bedliner – Tough Bed® factory-installed spray-in

Box side steps (requires 61/21 box)

Cable Lock by Master Lock®1 (replaces cargo box tie-downs)

Crew Chief powered by Telogis®1 – Fleet tracking system² with 1 year of Crew Chief service

Power moonroof

Skid plates (4x4; fuel tank, transfer case and front differential)

Stowable bed extender

Tailgate step

Tonneau cover – Soft-folding by Advantage¹

Wheel-well liners, rear

P275/55R20 BSW tires (4x4)



LIMITED

Available Options

Interior

Flooring – Full-coverage rubber floor mats

Exterior

Bedliner – Plastic drop-in

Bedliner – Tough Bed factory-installed spray-in

Hood deflector – Chrome

Exterior (continued)

Stowable bed extender

Tailgate step

Tonneau cover – Soft-folding by Advantage¹

details. 2Some features are unavailable while driving.

Wheel-well liners, rear



2013 **F-150** ford.com





SVT RAPTOR

Available Equipment Group

Equipment Group 801A - RAPTOR Luxury Package includes 40/flow-through console/40, heated and cooled front bucket seats with 10-way power, and driver's side memory feature; dual-zone electronic automatic temperature control; Audio System from Sony® with HD Radio™ and single-CD player; power-tilt/-telescoping steering column; HID headlamps; power-folding, heated sideview mirrors with memory, integrated turn signal indicators, security approach lamps, driver's side auto-dimming feature and body-color mirror caps; power-adjustable pedals with memory feature; Remote Start System; rear view camera; trailer brake controller; universal garage door opener; SYNC® with MyFord Touch® voice-activated, in-vehicle connectivity system, which includes SYNC Services, one 4.2" LCD productivity screen and one 8" LCD touch screen in center stack; and media hub with 2 USB ports, SD card reader and audio visual input jacks + Navigation System includes Sirius XM Traffic and Travel Link with 6-month trial subscription

Available Packages

Box Side Graphics Package

Hood Graphics Package

Interior Color Accent Package (requires 801A) includes unique front leather-trimmed 40/console/40 bucket seats with blue trim inserts, rear 60/40 split bench with blue trim inserts (vinyl on SuperCab, leather on SuperCrew), blue accents on center stack and door-trim panel appliqués, and genuine brushed-aluminum appliqués on center stack and flow-through center console

RAPTOR Plus Package (800A only) includes rear view camera and trailer brake controller

Available Options

Interior

Front view camera (requires 801A)

Exterior

Bedliner – Plastic drop-in

Bedliner – Tough Bed factory-installed spray-in

Power moonroof (requires 801A)

Stowable bed extender (requires 801A)

Tailgate step (requires 801A)

Tonneau cover – Soft-folding by Advantage¹

Wheel-well liners, rear

17" forged-aluminum bead-lock capable wheels









Exteriors		Inte	riors							
	Two-Tone	XL	STX	XLT	FX2/FX4	LARIAT	KING RANCH®	PLATINUM	SVT RAPTOR	LIMITED
A White Platinum Metallic Tri-coat ¹						7, 8, 9	10	11,12		15
B Oxford White		1, 2	2	2,3	4, 5, 6	7, 8, 9	10		13,14	
C Ingot Silver Metallic		1, 2	2	2	4, 5, 6	7, 9		11,12	13,14	
D Sterling Gray Metallic		1, 2	2	2	4, 5, 6	7, 9		11,12		
E Kodiak Brown Metalli	C ²			3		8,9	10	11		
F Terrain ²									13	
G Pale Adobe Metallic				3		8,9				
H Race Red			2	2,3	4, 5, 6				13	
I Ruby Red Metallic Tinted Clearcoat ^{1,2}				2,3	4, 5, 6	7, 8, 9		11,12		15
J Vermillion Red		1, 2								
K Blue Flame Metallic			2	2,3	4, 5, 6				13,14	
L Blue Jeans Metallic ²		1, 2		2,3		7, 9	10			
M Green Gem Metallic		1, 2		2,3	•	7, 8, 9	10	•		•
N Tuxedo Black Metallio		1, 2	2	2,3	4, 5, 6	7, 8, 9	10	11,12	13,14	15

[■] Ingot Silver Two-Tone Accent exterior with Steel Gray Cloth interior optional on XLT
■ Pale Adobe Two-Tone Accent exterior standard on KING RANCH, optional on LARIAT





XL



17" Gray Styled Steel Standard



17" 7-Lug Gray Styled Steel Included on 101A with Heavy-Duty Payload Package



17" Machined Aluminum with Painted Accents Requires 101A



17" 7-Lug Aluminum Optional on 101A with Heavy-Duty Payload Package

SVT RAPTOR



17" Painted Aluminum with Machined Finish Standard



17" Forged-Aluminum Bead-Lock Capable Optional

STX



17" Machined Aluminum Standard



18" Machined Aluminum Included on 201A

KING RANCH®

18" 7-Spoke Aluminum with Painted Accents Standard

20" Chrome-Clad Aluminum

Included with KING RANCH Chrome Package

20" Machined Aluminum

with Painted Pockets

Optional

XLT



17" Machined Aluminum with Painted Accents Standard



17" 7-Lug Aluminum Included with Heavy-Duty Payload Package



18" Chrome-Clad Aluminum Included on 302A and XLT Chrome Package



20" Chrome-Clad Aluminum Optional on 302A

FX2/FX4



18" Machined Aluminum Standard



20" 6-Spoke Premium Painted Aluminum Optional on 401A and 402A



20" 6-Spoke Flat-Black-Painted Aluminum Included with FX Appearance Package

LARIAT



18" Bright Aluminum Standard



18" Chrome-Clad Aluminum Included with LARIAT Chrome Package



17" 7-Lug Aluminum Included with Heavy-Duty Payload Package



20" 6-Spoke Machined Aluminum Optional on 501A or 502A



20" Chrome-Clad Aluminum Optional on 502A with LARIAT Chrome Package

PLATINUM



22" Polished Aluminum Standard

LIMITED



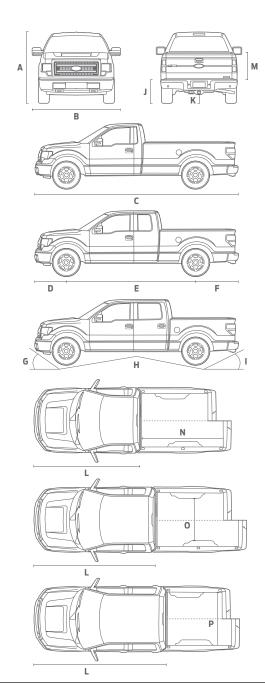


2013 F-150 ford.com

TECHNICAL SPECIFICATIONS

DIMENSIONS

Exterior	Regular Cab 4x2/4x4	SuperCab 4x2/4x4	SuperCrew 4x2/4x4	SVTRAPTOR 4x4 SuperCab/SuperCrev
A . Height – 5½' box A . Height – 6½' box A . Height – 8' box	_ 74.8"/76.0" 75.0"/76.0"	_ 75.2"/76.1" 74.8"/75.7"	75.0"/76.7" 74.6"/76.5" —	78.5"/78.4" _
B. Width – Excluding mirrors B. Width – Including standard mirrors B. Width – Including trailer tow mirrors B. Width – Standard mirrors folded	79.2" 97.0" 105.2" 83.5"	79.2" 97.0" 105.2" 83.5"	79.2" 97.0" 105.2" 83.5"	86.3" 97.0" — 86.3"
C. Length – 5½' box C. Length – 6½' box C. Length – 8' box	_ 213.2" 231.9"	_ 231.9" 250.4"	231.9" 243.9" —	220.6"/232.1"
D. Overhang – Front E. Wheelbase – 5½' box E. Wheelbase – 6½' box	38.3" — 125.9"	38.3" - 144.5"	38.3" 144.5" 156.5"	38.0" 133.3"/145.2"
E. Wheelbase – 8' box F. Overhang – Rear	144.5" 49.0"	163.1" 49.0"	49.0"	
G. Angle of approach – 5½' box G. Angle of approach – 6½' box G. Angle of approach – 8' box	- 22.4º/23.8º 22.8º/23.5º	- 23.1º/23.9º 23.1º/23.9º	22.8º/25.7º 22.4º/25.8º –	30.3º/30.2º - -
H. Ramp breakover angle – 5½' box H. Ramp breakover angle – 6½' box H. Ramp breakover angle – 8' box	 17.6º/17.1º 17.0º/15.7º	 16.8º/15.4º 15.7º/14.1º	16.2º/16.3º 15.1º/15.4º —	21.1º/19.5º _ _
I. Angle of departure – 5½' box I. Angle of departure – 6½' box I. Angle of departure – 8' box	- 23.9°/25.3° 24.5°/26.1°	- 23.7º/25.0º 23.4º/24.5º	22.9º/25.1º 22.7º/24.7º —	22.8º/22.7º _ _
J. Load floor height – 5½' box J. Load floor height – 6½' box J. Load floor height – 8' box	- 34.1"/35.3" 34.7"/36.0"	- 33.8"/34.9" 33.5"/34.4"	33.1"/34.8" 32.8"/34.5" —	36.4"/36.2" _ _
K. Ground clearance – 5½' box K. Ground clearance – 6½' box K. Ground clearance – 8' box	- 8.2"/8.8" 8.5"/8.8"	- 8.6" 8.5"/8.4"	8.3"/9.1" 8.1"/9.0" —	9.5"/9.3" _ _
L . Cablength	126.3"	144.9"	156.7"	145.2"/157.0"
Interior				
1st Row Head room Shoulder room Hip room Leg room	41.0" 66.6" 60.5" 41.4"	41.0" 65.9" 60.5" 41.4"	41.0" 65.9" 60.5" 41.4"	41.0" 65.9" 60.5" 41.4"
2nd Row Head room Shoulder room Hip room Leg room	_ _ _ _	39.6" 65.7" 65.4" 33.3"	40.3" 65.5" 64.6" 43.5"	39.7"/40.3" 65.7"/65.5" 65.4"/64.6" 33.4"/43.5"
Cargo Box	51/21 Box	61/21 Box	8' Box	
Volume (cu. ft.)	55.4	65.5	81.3	
M. Inside height	22.4"	22.4"	22.4"	
N. Length at floor	67.0"	78.8"	97.4"	
O. Width at wheelhouse P. Maximum width at floor	50.0" 65.2"	50.0" 65.2"	50.0" 65.2"	



CONVENTIONAL TOWING — MAXIMUM LOADED TRAILER WEIGHT RATINGS (lbs.)

			Regular Ca	ab			SuperCab					SuperCrev	V		
Engine	Axle Ratio	GCWR	126.0" WB 4x2	126.0" WB 4x4	145.0" WB 4x2	145.0" WB 4x4	133.0" WB 4x4	145.0" WB 4x2	145.0"WB 4x4	163.0"WB 4x2	163.0" WB 4x4	145.0"WB 4x2	145.0" WB 4x4	157.0" WB 4x2	157.0" WB 4x4
3.5L Ti-VCT	3.15	14,000	_	_	8,800	_	_	8,600	_	8,400	_	8,500	_	8,400	_
4-Valve	3.31	14,900	_	_	9,700	_	_	9,500	_	9,300	_	9,400	_	9,300	_
EcoBoost		15,100	_	_	_	9,600	_	_	9,400	_	9,300	_	9,200	_	9,100
	3.55	15,000	_	_	9,800	_	_	_	_	_	_	_	_	_	_
		15,200	_	-	_	9,700	_	9,800	_	9,600	_	_	_	_	-
		15,300	-	_	_	_	_	_	_	_	-	9,800	_	9,700	_
		15,400	-	-	-	-	_	-	9,700	_	9,600	-	_	_	-
		15,500	_	_	_	_	_	_	_	_	_	_	9,600	_	9,500
	3.73	13,300	_	-	_	_	_	_	_	_	_	7,500 ¹	_	_	_
		13,400	-	-	-	-	_	-	-	_	-	-	7,300 ¹	_	-
		15,200	-	-	-	9,700	-	-	-	-	-	-	-	-	-
		15,400	-	-	-	-	_	-	9,700	_	9,600	-	_	_	-
		15,500	-	-	_	_	_	_	_	_	-	-	9,600	_	9,500
		16,600	-	-	11,300 ²	_	_	_	_	_	-	_	_	_	-
		16,900	-	-	-	11,300 ²	_	11,300³	_	_	-	11,300³	_	-	-
		17,000 17,100	_	_	_	_	_	_	— 11,300³	11,300 ⁴ —	— 11,100 ⁴	_	— 11,200³	11,300 ³ 11,300 ²	- 11,100 ³ /11,00
	4.10	17,100	_	_	_	_	_	_	11,300³	_	11,100³	_	11,200³	_	11,1003





TECHNICAL SPECIFICATIONS

POWERTRAINS

	3.7LTi-VCT 4-Valve V6 FFV	5.0LTi-VCT 4-Valve V8 FFV	3.5LTi-VCT 4-Valve EcoBoost®	6.2L VCT 2-Valve V8
Configuration	DOHC	DOHC	DOHC	SOHC
Fuel injection	Sequential Electronic	Sequential Electronic	Direct Injection	Sequential Electronic
Engine control system	Electronic	Electronic	Electronic	Electronic
Induction system	Naturally aspirated	Naturally aspirated	Twin-turbocharged intercooled	Naturally aspirated
Battery	12-volt; 750-CCA/ 78-amp-hr	12-volt; 750-CCA/ 78-amp-hr	12-volt; 750-CCA/ 78-amp-hr	12-volt; 750-CCA/ 78-amp-hr
Cooling system	Pressurized series flow	Pressurized series flow	Pressurized series flow	Pressurized series flow
Cylinders	6	8	6	8
Cylinder head	Aluminum	Aluminum	Aluminum	Aluminum
Block material	Aluminum	Aluminum	Aluminum	Cast iron
Bore/Stroke	3.76"/3.45"	3.63"/3.65"	3.64"/3.45"	4.02"/3.74"
Compression ratio	10.5:1	10.5:1	10.0:1	9.8:1
Horsepower/rpm	302 @ 6,500	360 @ 5,500	365 @ 5,000	411 @ 5,500 ¹
Torque lbft./rpm	278 @ 4,000	380 @ 4,250	420 @ 2,500	434 @ 4,500 ¹
Recommended fuel	Regular unleaded or E85	Regular unleaded or E85	Regular unleaded	Regular unleaded
Transmission	6-speed auto. with tow/haul	6-speed auto. with tow/haul	6-speed auto. with tow/haul	6-speed auto. with tow/haul
2013 EPA-Estimated Fuel Economy				
4x2 city 4x2 hwy 4x2 combined	17 mpg 23 mpg 19 mpg	15 mpg 21 mpg 17 mpg	16 mpg 22 mpg 18 mpg	13 mpg 18 mpg 15 mpg

MAXIMUM PAYLOAD WEIGHT RATINGS (lbs.)

	Max. GVWR	Regular 126.0" WB	rCab 145.0" WB	SuperC 133.0" WB	ab 145.0" WB	163.0" WB	SuperC 145.0" WB	rew 157.0" WB
3.7L V6 FFV 4x2	6,450 6,700 6,750 6,800	1,710 - - -	_ _ 1,930 _	_ _ _ _	- 1,600 - -	_ _ _ _	_ _ _ 1,620	_ _ _ _
5.0L V8 FFV 4x2	6,650 7,050 7,100 7,300 8,200	1,810 - - - -		_ _ _ _	- - 1,870 - -	- - - 1,930 2,710 ²	_ _ 1,790 _ _	- 1,700 - 2,620 ²
3.5L EcoBoost 4x2	7,050 7,100 7,300 7,400 7,500 7,550 8,200		2,060 - - - - - 3,100 ²		1,790 2,080 ³ 	- 1,920 - - 1,990 ³ 2,700 ²		- 1,660 - - - 2,000 ³ 2,620 ²
6.2L2-Valve V8 4x2	7,250 7,400 7,500 7,550	_ _ _ _	_ _ _ _	_ _ _ _	_ _ 2,010 _	_ _ _ _	1,480 ⁴ 1,810 —	_ _ _ 1,880
3.7L V6 FFV 4x4	6,650 6,900 6,950	1,670 — —	_ _ 1,900	_ _ _	_ 1,510 _	_ _ _	_ _ _	_ _ _
5.0L V8 FFV 4x4	6,800 7,250 7,350 7,450 8,200	1,710 - - - -		_ _ _ _ _	- - 1,830 - -	- - - 1,770 2,400 ²	- - 1,700 - -	- 1,570 - 2,330 ²
3.5L EcoBoost 4x4	7,200 7,350 7,450 7,650 7,700 8,200	_ _ _ _ _	1,920 2,810 ²		1,660 - - - 2,000 ³	- 1,780 - 1,860 ³ 2,390 ²	1,520 - 1,900 ³ -	- 1,560 - - 1,840 ³ 2,310 ²
6.2L2-Valve V8 4x4	7,050 7,350 7,450 7,700	_ _ _ _	_ _ _ _	980 ⁵ - - -	_ _ _ _ 1,950	_ _ _ _	- 1,370 ⁴ 1,180 ⁵ 1,860	_ _ _ _ 1,730

MECHANICAL

Front Suspension	
Туре	Coil-over-shock
Axle (rating @ ground)	3,150 lbs4,050 lbs.
Rear Suspension	
Туре	Solid axle
Axle (rating @ ground)	3,500 lbs4,800 lbs.
Steering	
Assist	Electric power-assisted (n/a with 6.2L V8 engine) Hydraulic power-assisted (6.2L V8 engine only)
Brakes	
Туре	4-wheel vented-disc ABS
Front (rotor diameter)	13.8"
Rear (rotor diameter)	13.7"

CONVENTIONAL TOWING — MAXIMUM LOADED TRAILER WEIGHT RATINGS (lbs.)

CONTRICT	175	, , , , , , ,	1417-7771141	OIVILOAL	LD IIIA		JIII IVAII	(103.)							
			Regular Ca	ab			SuperCab					SuperCrev	V		
Engine	Axle Ratio	GCWR	126.0" WB 4x2	126.0"WB 4x4	145.0" WB 4x2	145.0"WB 4x4	133.0" WB 4x4	145.0"WB 4x2	145.0"WB 4x4	163.0"WB 4x2	163.0"WB 4x4	145.0"WB 4x2	145.0"WB 4x4	157.0" WB 4x2	157.0" WB 4x4
3.7LTi-VCT 4-Valve V6 FFV	3.55	10,400 10,600	5,500 —	_	_ 5,600	_	_	_	_	_	_	_	_	_	_
	3.73	11,500 11,700	6,600 —	6,300 —	_ 6,700	_ 6,500	_	_ 6,400	_ 6,100	_ _	_	_ 6,300	_	_	_
5.0LTi-VCT 4-Valve V8 FFV	3.31	12,900 13,500	7,900 —	_	_ 8,400	_	_	- 8,100	_	_ 7,900	_	- 8,000	_	_ 7,900	
	3.55	12,900 13,300 13,500 14,900	- 8,300 - -	7,600 - - -	_ _ _ 9,800	 8,100 	_ _ _ _	_ _ _ 9,500	_ _ 7,800 _	_ _ _ 9,300	_ _ 7,600 _	- - 8,000 -	_ _ 7,700 _	_ _ 7,900 _	_ _ 7,500 _
	3.73	13,300 14,900 15,100 15,300	_ _ _	8,000 - - -	 _ _ 10,000 ²	- 9,700 9,700 ²	_ _ _ _	_ _ _ _	_ _ 9,400 _	 9,600 ²	- 9,200 9,300 ²	- 9,400 - -	- - 9,300 -	9,300 - 9,500 ²	- 9,100 9,200 ²
6.2L VCT 2-Valve V8	3.55	15,500 15,600	_	_		_	_	9,800 -	_ 9,700		_	_ 9,800	_ 9,600	_ 9,700	_ 9,500
	3.73	13,500 17,000 17,100	_ _ _	_ _ _	_ _ _	_ _ _	_ _ _	_ 11,300 _	_ _ 11,200	_ _ _	_ _ _	7,500 ⁴ - 11,300	7,300 ⁴ - 11,100	_ _ 11,200	_ _ 11,000
	4.10	12,500 14,700	_	_	_ _	_	6,000 ⁵ —	_	_	_ _	_	_	_ 8,000⁵	_	_ _













QUALITY, GREEN, SAFE AND SMART.

ford.com

New Vehicle Limited Warranty. We want your Ford F-150 ownership experience to be the best it can be. Under this warranty, your new vehicle comes with 3-year/36,000-mile bumper-to-bumper coverage, 5-year/60,000-mile Powertrain Warranty coverage, 5-year/60,000-mile safety restraint coverage, and 5-year/unlimited-mile corrosion (perforation) coverage – all with no deductible. Please ask your Ford Dealer for a copy of this limited warranty.

Roadside Assistance. Covers your vehicle for 5 years or 60,000 miles, so you have the security of knowing that help may be only a phone call away should you run out of fuel, lock yourself out of the vehicle or need towing. Your Ford Dealer can provide complete details on all of these advantages.

Ford Credit. Get the ride you want. Whether you plan to lease or finance, you'll find the choices that are right for you at Ford Credit. Ask your Ford Dealer for details or check us out at fordcredit.com.

Ford Extended Service Plan. For a purchase or lease, the Ford Extended Service Plan (ESP) gives you "Peace-of-Mind" protection designed to cover key vehicle components and protect you from the cost of unexpected repairs. Ask your dealer for a Ford ESP, the only service contract backed exclusively by Ford and honored at all Ford Lincoln dealerships.

Insurance Services. Get Ford Motor Company quality in your auto insurance. Our program offers industry-leading benefits and competitive rates. Call 1-877-367-3847, or visit us at fordvip.com for a no-obligation quote. Insurance offered by American Road Services Company (in CA, American Road Insurance Agency), a licensed agency and subsidiary of Ford Motor Company.

Genuine Ford Accessories will be warranted for whichever provides you the greatest benefit:
Chan the remainder of your Bumper-to-Bumper 3-year/36,000-mile New Vehicle Limited Warranty. For Licensed Accessories (FLA) are warranted by the accessory manufacturer's warranty. FLA are fully designed and developed by the accessory manufacturer and have not been designed or teste

Follow Ford:











